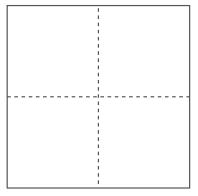
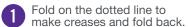
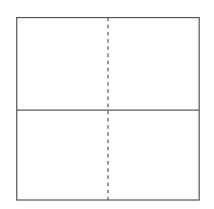
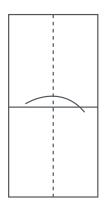
HOW TO MAKE AN ORIGAMI CROSS



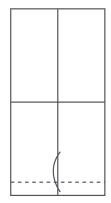




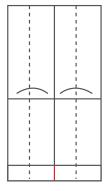
2 Cut with a pair of scissors along the dotted line.



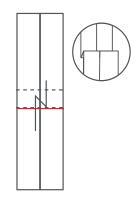
Fold to make a crease and fold back.



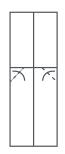
Fold along the dotted line.



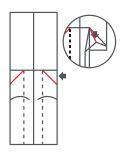
Fold to meet in the center.



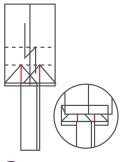
6 Step fold along the dotted lines.



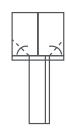
7 Fold to make a crease and fold back.



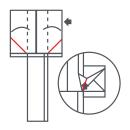
8 Open the pockets from **♦** and flatten.



9 Step fold.

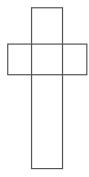


Fold to make a crease and fold back.









Finished!

At Concordia University Texas, we are passionate about developing Christian leaders. Our students are encouraged to integrate their academic studies with their faith, and we provide life-changing experiences that lead to meaningful work and a firm understanding of vocation. We believe learning happens best in a community where Christ is honored and all are welcome.

